
COVID-19: summary for Franklin County

Data through Oct 8, 2020 as of Oct 9, 2020 at 06:25 AM (data not verified yet)

Data in this report are provisional and subject to change.



Age group	All cases		New cases (10/08)		Hospitalizations		Deaths	
0-4 years	8	1%	1	25%	1	11%	0	0%
5-14 years	32	5%	0	0%	0	0%	0	0%
15-24 years	74	11%	0	0%	0	0%	0	0%
25-34 years	155	24%	0	0%	0	0%	0	0%
35-44 years	121	18%	2	50%	0	0%	0	0%
45-54 years	102	16%	0	0%	0	0%	0	0%
55-64 years	103	16%	1	25%	2	22%	1	25%
65-74 years	39	6%	0	0%	2	22%	1	25%
75-84 years	22	3%	0	0%	3	33%	2	50%
85+ years	2	0%	0	0%	1	11%	0	0%
Unknown	0	0%	0	0%	0	0%	0	0%
Total	658		4		9		4	

Hospitalization counts include anyone who was hospitalized at some point during their illness. It does not reflect the number of people currently hospitalized. **Other race** includes any person with a race of American Indian/Alaskan native, Asian, native Hawaiian/Pacific Islander, or other.

COVID-19: summary for Franklin County

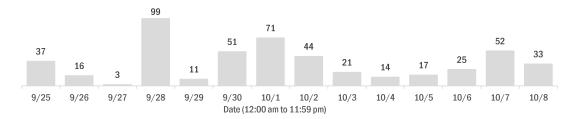
Data through Oct 8, 2020 as of Oct 9, 2020 at 06:25 AM (data not verified yet)

Data in this report are provisional and subject to change.

Laboratory testing for Florida residents over the past 2 weeks

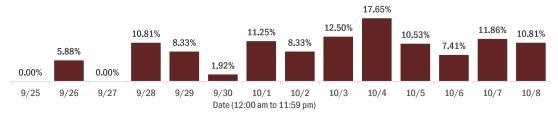
Number of Florida residents who tested negative per day

These counts include the number of people for whom the Department received negative PCR or antigen laboratory results by day. People who tested negative on multiple days will be included once for each day they are tested. Negative results for persons who have previously tested positive are excluded.

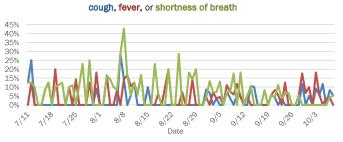


Percent positivity for new cases in Florida residents

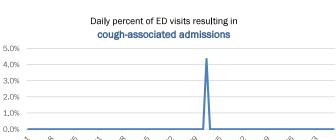
These counts include the number of Florida residents for whom the department received PCR or antigen laboratory results by day. This percent is the number of people who test positive for the first time divided by all the people tested that day, excluding people who have previously tested positive.



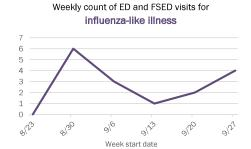
Emergency department (ED) and freestanding ED (FSED) chief complaint and admission data for Franklin County

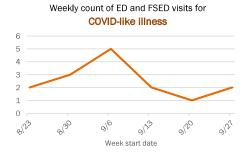


Daily percent of ED visits mentioning



Date





The Electronic Surveillance System for the Early Notification of Community-Based Epidemics (ESSENCE-FL) includes chief complaint data from 211 of 211 Florida EDs and 86 of 88 Florida FSEDs. Data are transmitted electronically to ESSENCE-FL daily or hourly.